


You have Downloaded, yet Another Great Resource to assist you with your Studies ③

Thank You for Supporting SA Exam Papers

Your Leading Past Year Exam Paper Resource Portal

Visit us @ www.saexampapers.co.za





## basic education

Department: Basic Education REPUBLIC OF SOUTH AFRICA

NATIONAL SENIOR CERTIFICATE

### **GRADE 12**

## MATHEMATICAL LITERACY P1 NOVEMBER 2024

**MARKS: 150** 

18 18 18

-

**TIME: 3 hours** 

This question paper consists of 13 pages, an ANSWER SHEET and an addendum with 3 annexures.

Copyright reserved

Please turn over

SA EXAM PAPERS | This past paper was downloaded from saexampapers.co.za

DBE/November 2024

#### INSTRUCTIONS AND INFORMATION

- This question paper consists of FIVE questions. Answer ALL the questions.
- 2. 2.1 Use the ANNEXURES in the ADDENDUM to answer the following questions:

ANNEXURE A for QUESTION 2.3 ANNEXURE B for QUESTION 3.1 ANNEXURE C for QUESTION 5.1

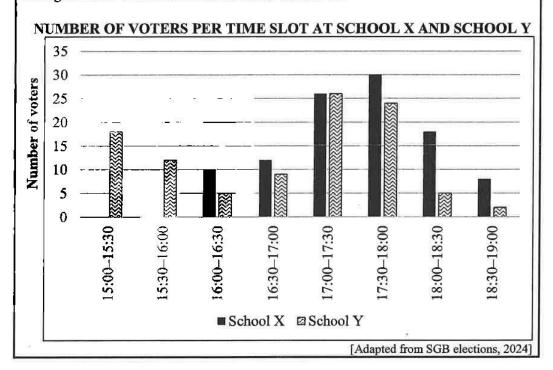
- 2.2 Use the attached ANSWER SHEET to answer QUESTION 4.1.
- 3. Write your centre number and examination number in the spaces provided on the ANSWER SHEET. Hand in the ANSWER SHEET with your ANSWER BOOK.
- 4. Number the answers correctly according to the numbering system used in this question paper.
- 5. Start EACH question on a NEW page.
- 6. You may use an approved calculator (non-programmable and non-graphical), unless stated otherwise.
- 7. Show ALL calculations clearly.
- 8. Round off ALL final answers appropriately according to the given context, unless stated otherwise.
- 9. Indicate units of measurement, where applicable.
- 10. Diagrams are NOT necessarily drawn to scale, unless stated otherwise.
- 11. Write neatly and legibly.



#### **QUESTION 1**

1.1

School X and School Y conducted an election for new members to serve on the school governing body (SGB). The graph below shows the number of voters voting during different time slots at School X and School Y.



Use the information above to answer the questions that follow.

- 1.1.1 Write down the number of voters at School Y from 16:00–16:30. (2)
- 1.1.2 Identify the time slot when 30 people voted at School X.

(2)

(2)

(2)

(3)

- 1.1.3 Choose the statement (A–C) below that BEST describes the trend of the voters at School Y.
  - A As time went by, the voter numbers increased to a maximum and then decreased.
  - B The voter numbers started high, then decreased and then picked up again.
  - C The number of voters decreased, then increased and finally decreased with time.
- 1.1.4 The probability of randomly selecting a voter from School X is 0,56 during the 17:30–18:00 time slot.

Write 0,56 as a simplified fraction.

1.1.5 Calculate the total number of voters at both schools who voted during the 17:00–17:30 time slot.



Copyright reserved

#### 1.2 The newly elected SGB planned to have lunch with the staff.

TABLE 1 below shows the average comparative food prices for May 2022 and May 2023 needed for some of the lunch items.

#### TABLE 1: COMPARATIVE FOOD PRICES FOR SOME LUNCH ITEMS

	PRICE	IN RAND	PERCENTAGE CHANGE		
FOOD ITEMS	MAY 2022	MAY 2023	YEAR ON YEAR	MONTH ON MONTH	
410 g beans	12,60	15,14	20,2	0,5	
250 g instant coffee	45,56	48,47	6,4	-1,0	
Eggs 1,5 dozen tray	52,97	57,33	8,2	1,6	
750 mℓ sunflower oil	40,68	35,52	-12,7	-2,3	
Oranges per kg	22,07	20,10	-8,9	-14,5	
Chicken giblets per kg	37,73	46,75	23,9	2,2	
Chicken portions per 2 kg	86,80	93,06	7,2	0,6	
TOTAL	A	R316,37			
		[Adaj	pted from ww	w.statsa.gov.z	

Use TABLE 1 above to answer the questions that follow.

1.2.1	Identify the food items that showed a decrease in both the month-on-month and year-on-year percentage change.	(3)
1.2.2	Determine the missing value, A.	(2)
1.2.3	Calculate the price of a dozen eggs during May 2022.	(2)
1.2.4	Write down the unit ratio, in the form 1 :, for the price of the oranges in May 2022 to the price of the oranges in May 2023.	(3)

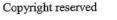


T BOODETT	DEFINITION
LETTER	DEFINITION
	An increase in the price of a basket of goods or services over time the
Α	is representative of the economy as a whole
В	Sum of all the values divided by the number of values
	The income received from the item sold and the cost price of the ite
С	is the same
D	Value or values appearing most often in a data set
E	The difference between the highest and lowest values in a data set
F	An amount paid regularly at a particular rate for the use/loan of mone
G	These are amounts that must be paid every month and which stay the
G	same, like rent, school fees and transport costs
Н	Middle value in an ordered data set
	Expenses that change over time or from one week/month to the new
	e.g. telephone and electricity costs

The point where the income exceeds the expenses

Use TABLE 2 above and match the definitions with the terminology below. Write only the letter (A–J) next to the question numbers (1.3.1 to 1.3.4), e.g. 1.3.5 K.

1.3.1	Break-even point	(2)
1.3.2	Inflation	(2)
1.3.3	Variable expenses	(2)
1.3.4	Mean	(2) [ <b>29</b> ]



1.3

J

#### **QUESTION 2**

27	TAX INVO	ICE VAT NO. 4420106777					
	*** PREPAID ELECTRICITY ***						
	Electricity Municipal Prepaid						
	VAT REGISTRATION NO. 4370102313						
	Me	ter: 07032985769					
	DOMESTIC	C HOUSEHOLD TARIFF					
	Transaction	Sequence No.: 56332515					
	Amount	R1 300,00					
	Units	*** kWh					
	Electricity	R1 130,43					
	VAT 15%	В					
	TOTAL	R1 300,00					

Use the information above to answer the questions that follow.

2.1.1	Write down the meter number.	(2)

- 2.1.2 Determine the missing value, B.
- 2.1.3A partial residential electricity tariff table (excluding VAT) is shown below.

TABLE 3: RESIDENTIAL ELECTRICITY TARIFI								
BLOCK	CONSUMPTION (kWh)	TARIFF (R/kWh)						
Block 1	0-350	2,19						
Block 2	More than 350	2,91						

Determine the number of kWh units Miecke purchased.

(7)

(3)



2.2 Miecke plans to install a home solar system unit consisting of solar panels, a battery and an inverter. She sees the advertisement below in a community newspaper showing the two different payment options for the same unit.

# HOME SOLAR SYSTEM UNIT PAYMENT OPTIONSOPTION 1:RENT-TO-OWNOPTION 2:CASH PRICEPay for 7 years at R1 549 p/mR78 200 (incl. VAT)R78 200 (incl. VAT)Additional costs:R782 initiation feeR782 00 (incl. VAT)Buy-out after rental period R7 820[Adapted from https://solar.alumo.co.za]

Use the information above to answer the questions that follow.

- 2.2.1 Write down the monthly instalment for the rent-to-own option. (2)
- 2.2.2 Calculate, excluding VAT, the cash price of the home solar system unit. (3)
- 2.2.3 After seven years, Miecke decides to buy-out the rent-to-own option.

Calculate the extra amount she has to pay compared to buying the home solar system unit for cash.

(5)

[30]

2.3 Miecke is 45 years old and earns a monthly taxable income of R39 275,85 in the 2023/2024 tax year. She does not belong to a medical aid.

ANNEXURE A shows the annual tax table for individuals for the 2023/2024 tax year.

Use ANNEXURE A and the information above to answer the questions that follow.

- 2.3.1 Identify the tax bracket that Miecke will use to calculate her income tax payable. (3)
- 2.3.2 Calculate Miecke's annual tax payable for the 2023/2024 tax year. (5)

SA EXAM PAPERS | This past paper was downloaded from saexampapers.co.za

DBE/November 2024

(2)

(3)

#### **QUESTION 3**

3.1 ANNEXURE B shows two graphs. GRAPH 1 shows the trends in the total number of Shoprite and Pick n Pay stores for the period 2014 to 2023. GRAPH 2 shows the

Shoprite and Pick n Pay stores for the period 2014 to 2023. GRAPH 2 shows the trends in the total number of employees in these two stores for the period 2005 to 2023.

Use ANNEXURE B and the information above to answer the questions that follow.

- 3.1.1 Identify the year in which there was a decrease in the number of employees in the Pick n Pay stores for the first time.
- 3.1.2 It is projected that the number of Pick n Pay stores will increase by 95,39% from 2023 to 2032.

Determine, by means of calculations, the projected number of Pick n Pay stores in 2032.

3.1.3 An analyst stated that Shoprite employed more employees per store than Pick n Pay during 2023.


Verify, showing ALL calculations, whether the analyst's statement is valid. (6)

3.1.4 Determine, as a percentage, the probability of randomly selecting a year where the number of Shoprite stores is fewer than 2 000. (3)

	in a store	was condu	cted on a p			a selected In that Satu	
12	15	25	25	40	28	18	23
43	15	22	19	15	8	37	9
24	23	15	67	25	29	6	17
15	43	23	27	33	26	127	10

Use the information above to answer the questions that follow.

- 3.2.1 Write down the number of customers that represent the sample size and the number of customers that represent the population size for this study.
- 3.2.2 Choose the correct option (A, B, C, D or E) that represents the stage in the data handling process that uses the measures of central tendency and spread.
  - A Collecting data
  - B Classifying and organising data
  - C Summarising data
  - D Representing data
  - E Analysing data
- 3.2.3 Give a reason why the value of 127 is considered to be an outlier in the data set.
- 3.2.4 Shown below, in rank order, is selected data of the time spent by customers in the store and an incomplete box-and-whisker plot of the same data.



Use the information above to answer the questions that follow.

(a) Calculate the value of the upper quartile (Q3).

(3)

(3)

(2)

(2)

(b) Vuyo stated that if the outlier value was removed from the data set, the new interquartile (IQR) value would be 13.

Verify Vuyo's statement, showing ALL calculations.

(5) [**29**]

Please turn over

#### **QUESTION 4**

4.1

Lee's parents plan to celebrate his 21<sup>st</sup> birthday. This special event will be held at a popular hotel, starting at 18:00.

TABLE 4 below shows some of the budgeted expenses for the party.

#### TABLE 4: BUDGETED EXPENSES FOR THE PARTY R750 deposit and R6 185 for the day Cost of the venue Food and drinks R18 000 Birthday cake R1 250 **OPTIONS FOR DISC JOCKEYS (DJs)** R4 000 for 5 hours or less. DJ Rain Thereafter the tariff is an additional R1 250 per hour. R1 000 per hour or part thereof DJ 5-Star R6 000 for the party DJ Cool [Adapted from www.bloemshowgrounds.co.za>venues & bark.com]

Use TABLE 4 and the information above to answer the questions that follow.

4.1.1 The table below represents the cost to hire DJ Rain.

Number of hours	1	2	3	4	5	6	7	8	9
Cost (in R)	4 000	4 000	Р	4 000	4 000	Q	6 500	7 750	R

TABLE 5: COST TO HIRE DJ RAIN PER HOUR

(a) Write a formula to calculate the cost to hire DJ Rain for more than 5 hours in the following form:

Cost = ... (3)

- (b) Complete the table by calculating the missing values **P**, **Q** and **R**. (4)
- 4.1.2 The graphs showing the costs to hire DJ 5-Star and DJ Cool are shown on the ANSWER SHEET.
  - (a) Name the type of graph used to represent the cost to hire DJ 5-Star.
    (2)
  - (b) Use TABLE 5, showing the cost to hire DJ Rain for up to 9 hours, to draw a line graph on the same grid on the ANSWER SHEET. (4)
- 4.1.3 Lee's parents decide to hire DJ 5-Star for the 21<sup>st</sup> birthday party. DJ 5-Star will provide the music entertainment from 18:00 until 01:30.

Determine the total budgeted expenses for the party. (5)

4.1.4 Give ONE reason why Lee's parents did not choose DJ Cool. (2)

4.2 The hotel has three other smaller venues, each accommodating a maximum number of guests per function, as listed below:

Cinema-style venue	400 guests
Sit-down venue without dancing space	250 guests
Sit-down venue with dancing space	200 guests

TABLE 6 shows the number of guests accommodated for functions at the three venues during a specific month in 2022 and 2023.

YEAR	NUMBER OF GUESTS								
2023	180	350	400	200	215	90	150	230	160
2022	360	160	300	70	160	200	240		

Use TABLE 6 and the information above to answer the questions that follow.

4.2.1	Write, as a decimal, the probability that a cinema-style venue was chosen as a suitable function venue for all the functions held during 2022	
2	and 2023.	(3)
4.2.2	Determine the median number of guests accommodated during 2023.	(3)
4.2.3	The manager stated that the range of the number of guests per function during 2022, is the same as the range of the number of guests per function during 2023.	
	Verify, showing ALL calculations, whether his statement is valid.	(5)

(5)

#### **QUESTION 5**

	ency used in India is the rupee. India also has different denominations for t rrency amounts.
NOTE:	100 000 rupees = 1 lakh 100 lakhs = 1 crore
Use ANI	NEXURE C and the information above to answer the questions that follow.
5.1.1	Choose the correct word from those given in brackets. Write down only the word next to the question number $(5.1.1)$ .
	A budget is a (deficit/surplus/balanced) budget when the income is le than the expenditure.
5.1.2	General sales tax (GST) is a tax that is similar to VAT in South Africa.
	Calculate the missing percentage for GST on the pie chart.
5.1.3	Calculate, in lakh crores, the amount spent on defence in India.
5.1.4	List THREE sources of income shown on the pie chart where the tota percentages add up to the borrowing percentage value.
5.1.5	Sanji calculated, in lakh crores, the amount spent on interest payment He rounded off his answer to the nearest whole number.
	Sanji stated that the rounded answer he calculated did not make muc difference in rupees when compared to the non-rounded answer.
	Verify, showing ALL calculations, whether his statement is valid.
In 2024,	South Africa received R302,4 billion from corporate income tax.
NOTE:	R1 000 000 = $4 447 989,1$ rupees 4 447 989,1 rupees = $44,479891$ lakhs
	[Adapted from www.wise.com/, 10 June 2024
5.2.1	Convert R302,4 billion to million rands.
5.2.2	Hence, convert the South African corporate income tax to lakh crore.

XAM ERS

#### A house in Chennai, India, is valued at 5 000 000 rupees at the end of 2024. TABLE 7 shows the inflation rates in India for house prices for the last five years. TABLE 7: INFLATION RATES IN INDIA FOR THE LAST FIVE YEARS INFLATION RATE YEAR 2024 8% 2023 7,5% 2022 7% 6,5% 2021 2020 6% [Adapted from hewire.in/economy/the-truth-about-inflation-in-india-and-around-the-world]

Use TABLE 7 and the information above to answer the questions that follow.

5.3.1	Describe the trend in the inflation rates in India.	(2)
5.3.2	Calculate how much the house was worth at the end of 2022.	(6) [ <b>31</b> ]

**TOTAL: 150** 



5.3

SA EXAM PAPERS | This past paper was downloaded from saexampapers.co.za

DBE/November 2024

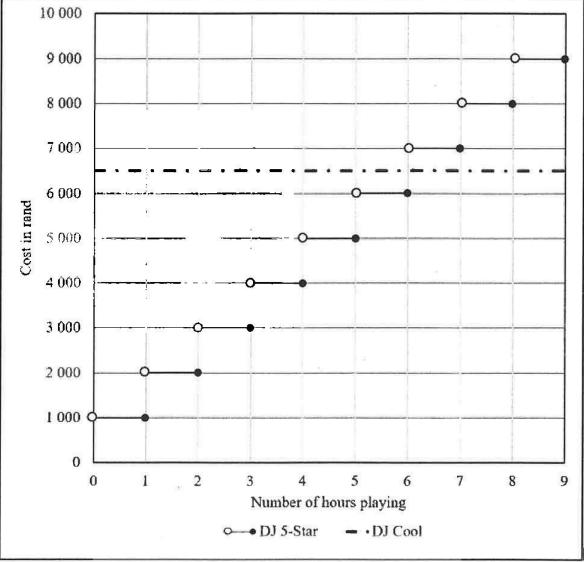
CENTRE NUMBER:			1					
						_		
FYAMINATION NUMBER.		10		1			1	

#### ANSWER SHEET

#### **QUESTION 4.1**

#### TABLE 5: COST TO HIRE DJ RAIN PER HOUR

Number of hours	1	2	3	4	5	6	7	8	9
Cost (in R)	4 000	4 000	Р	4 000	4 000	Q	6 500	7 750	R



#### COMPARISON OF THE COST FOR THE DIFFERENT DJs